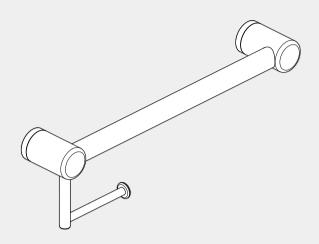
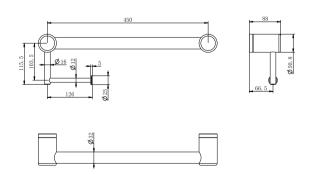
Mecca Care 32mm Grab Rail With Toilet Roll Holder 450mm





Drawing



Specifications

SKU

NRCR3218a

Warning:

These rails are designed to be mounted onto wall studs or masonry walls. Installation is recommended to be completed by qualified trades person who complies with the AS 1428.1-2009 design for access and mobility standard. It is recommended rail location is determined by a qualified occupational therapist or trained professional to the AS 1428.1-2009 standard. Correct installation is required to ensure safe, long term operation. Incorrect mounting can result in reduced capacity of the rail which can result in injury to user and damage to the wall.

Features

Australian owned and designed.

requirements in DDA bathrooms.

- $2. The \ direction \ can \ be \ changed \ from \ left \ to \ right \ during installation.$
- 3. 150 kg capacity for all 25mm and 32mm diameter grab rails
- 4. 32mm diameter rails are approved for standard AS1428.1
- 5. Gun metal, brushed gold and brushed bronze colours are PVD coated for long term durability.

Finish

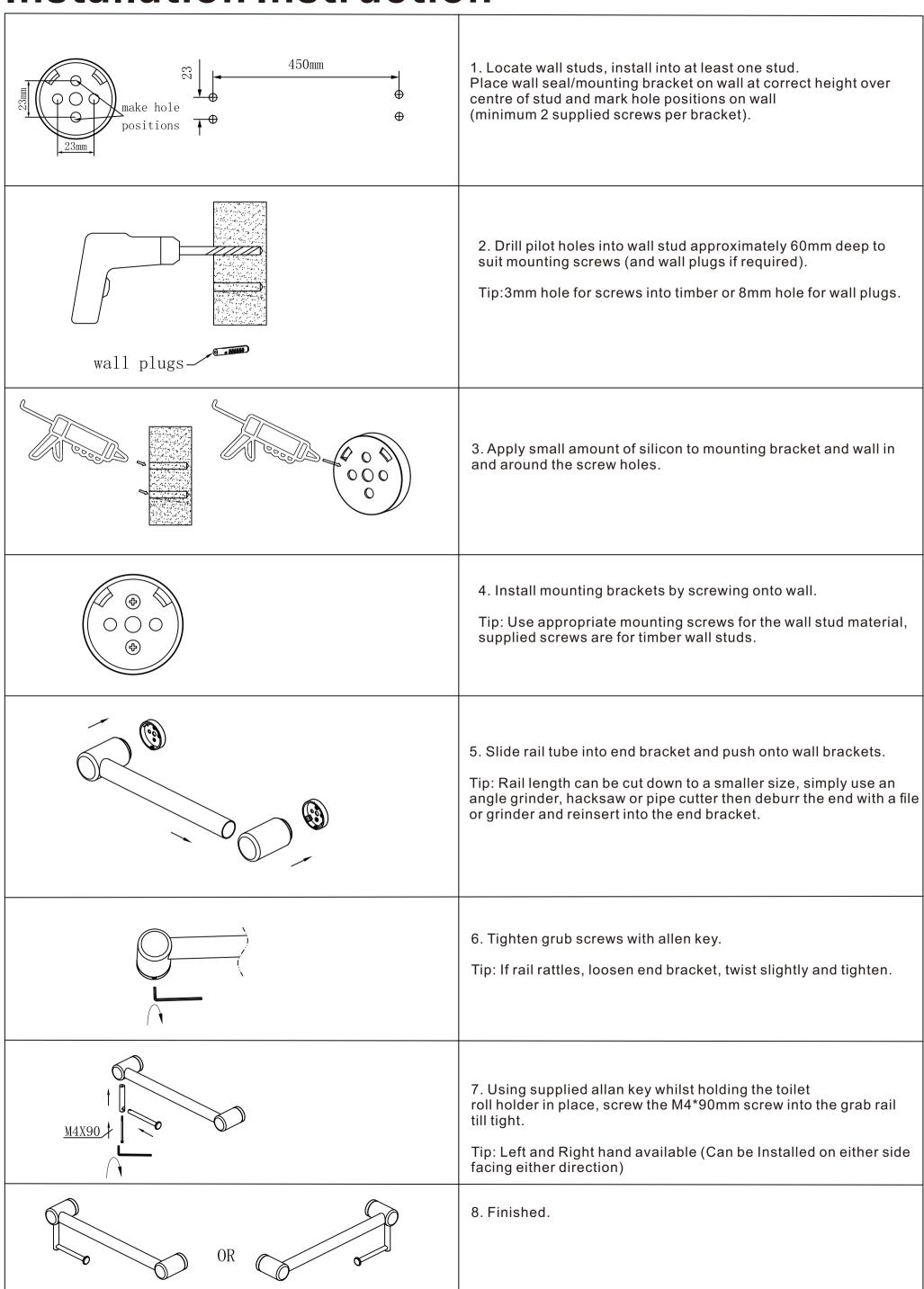
Chrome NRCR3218aCH Gun Metal NRCR3218aGM Brushed Bronze
NRCR3218aBZ

Matte Black
NRCR3218aMB





Installation Instruction



Nero

